MODEL 160 Modular

WOOD-FIRED OVEN



- -64" Interior cooking area
- -Wall and dome elements are a dense superior high temperature refractory material composed of 80% alumina and other advanced elements for extra durability, heat retention and longevity.
- -High Thermal Mass for excellent heat retention.
- -Hearth Floor Tiles "Pierre de Boulanger" are cold pressed at 8,500 psi and ceramitized at 2800F degrees.
- -Large oven entrance opening allows for maximum visibility and easy usage.
- -Shipping Weight: 3,800 lb

Model 160 Modular Oven Includes:

Floor Tiles (49)

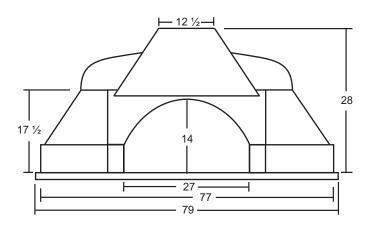
7 - 12" X 6" X 1 1/2" 42 - 12" X 12" X 1 1/2"

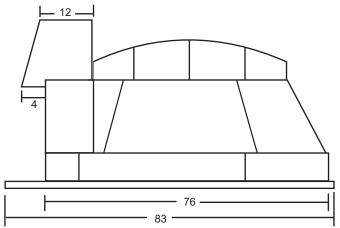
Oven Pieces:

Primary Hood
Dome Pieces (6)
Side Wall Pieces (6)
Front Entrance Piece
Lower Support Pieces (5)
Lower Support Entrance Pieces (2)

Also Includes:

Steel Entrance Plate (black)
Cast Aluminum Door with Teflon handles
Dial Temperature Gauge (Range 0-1000F)
Refractory Cement (22 lb / 10 kg Bag)
Galvanized Metal Flashing
High Heat Silicone Tube
Plywood Spacers
Refractory Cement (container)
Package of Fire Starters
Stainless Steel Pizza Peel
4" x16" Screened Vent
Installation Instructions and Video/DVD







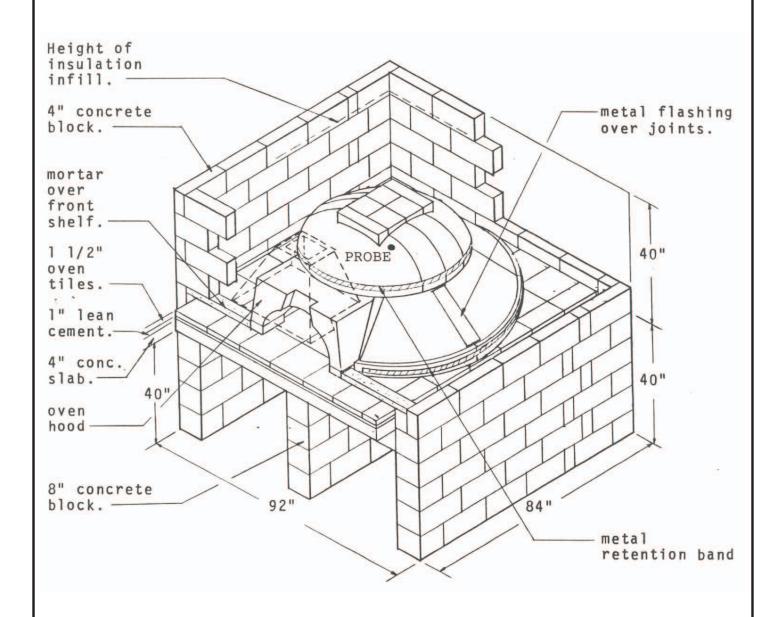
6717 San Fernando Road Glendale CA 91201

Tel: 800-840-4915 - 818-553-1134 earthstoneovens.com





MODEL 160 MODULAR OVEN





6717 San Fernando Road Glendale CA 91201

Tel: 800-840-4915 - 818-553-1134 earthstoneovens.com